

Decathlon Series

Sanitary Flowmeters

Description

The patented Flow Technology Decathlon Series of sanitary in-line flowmeters is ideal for liquid flow applications in the food, dairy, and pharmaceutical industries.

Features

- 1/8" to 2" line sizes
- Reference accuracy ±0.05% of rate
- Only two moving parts
- Bearingless design
- CIP compatible without disassembly
- Easy to install and maintain
- Handles viscosities up to 1,000,000 cP
- Operating temperatures up to 400° F (204° C)
- Wide range of applications
- Non-intrusive sensor
- Up to 1000:1 turndown
- Variety of connection types available

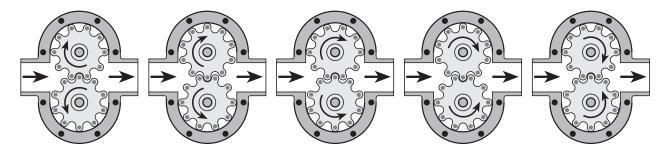


Decathlon Series

Sanitary Flowmeters

Protected by one or more U.S. Patents: 4641522, 4815318, 4911010, 4996888, 5027653, 5325715

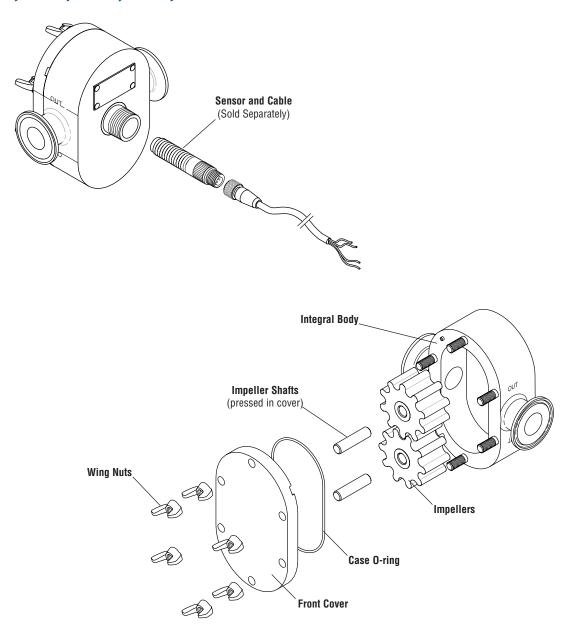
Principle of Operation



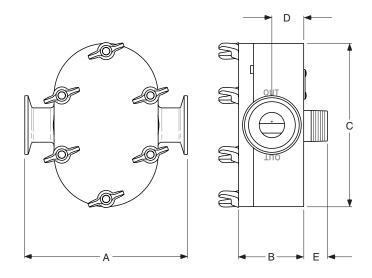
Flow Technology positive displacement flowmeters use two rotating impellers driven by the flowing liquid. Magnets imbedded in the impellers activate a non-intrusive sensor which generates a pulsed output signal. Each pulse represents a known volume of liquid that is captured between the lobes of the impellers. A K-factor converts the pulses into engineering units for remote data collection and digital display.

Flowmeter Assembly Diagrams

DC01F, DC02F, DC05F, DC10F, DC15F, DC20F



Dimensions



Specifications

Process Temperature Up to 400° F (204° C)

Based on impeller materials

Operating Pressure

Standard 250 psig maximum (1724 kPa)

Higher pressure ratings available

upon request

Turndown Ratio

(model's max. rated flow ÷ its minimum flow rate)

Low-viscosity fluids 10:1 standard Medium-viscosity fluids 100:1 standard High-viscosity fluids Up to 1000:1

Repeatability

(Reference Accuracy) $\pm 0.05\%$ of rate

Note: Each flowmeter is individually calibrated on a ballistic calibrator traceable to NIST in the flow lab on a liquid

representing the specific application.

Linearity

Typical $\pm 0.5\%$ of rate over upper

80% of full span

With enhanced

signal conditioning Up to $\pm 0.1\%$ of rate over

full turndown range

Output

(Refer to individual product sheets for complete specifications)

Sensors

Hall Effect Sensor: 5–24 VDC squarewave pulse

depending on supply voltage,

3-wire

Magnetic Pick-up Sensor: 10 mV to 10 V sine-wave

pulse depending on flow rate, 2-wire, explosion-proof optional

Signal Conditioners,

Transmitters Refer to individual product sheets,

available from Flow Technology

Materials of Construction

Body (Case) 316 stainless steel, standard
Shafts and Cover 316 stainless steel, standard
Impellers UHMWPE, HTC, standard

(See Flowmeter Ordering on

last page)

O-Rings Viton®, standard

Other materials available upon

request

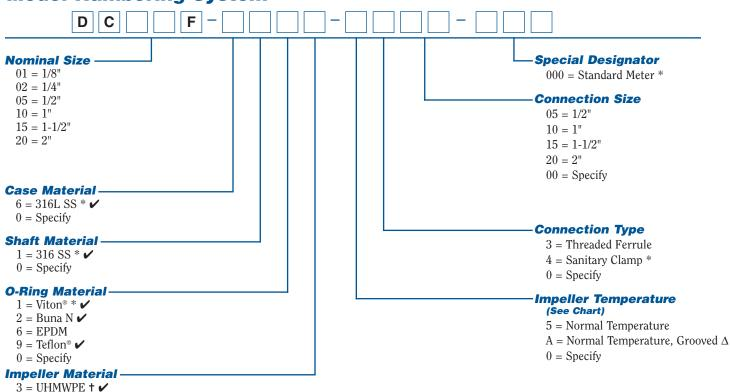
Model Specifications

Basic Model No.	Nominal Meter Size	Standard Connection	Maximum Flow Rate				Recommended Mesh Size	Wei	ight
			GPM	L/min		lbs	kg		
DC01F	1/8"	1/2" Clamp	1	3.79	100	2.9	1.3		
DC02F	1/4"	1/2" Clamp	3	11.4	100	3.3	1.5		
DC05F	1/2"	1" Clamp	12	45.4	80	8.3	3.8		
DC10F	1"	1" Clamp	25	94.6	60	14	6.3		
DC15F	1-1/2"	1-1/2" Clamp	50	189	60	24	11		
DC20F	2"	2" Clamp	100	379	40	53	24		

Dimensions

Basic	4	1	В		C		D		E	
Model No.	inches	mm	inches	mm	inches	mm	inches	mm	inches	mm
DC01F	4.0	102	1.1	28	3.9	99	0.5	11	1.1	28
DC02F	4.0	102	1.4	36	3.9	99	0.7	17	1.1	28
DC05F	5.5	140	2.2	56	5.5	140	1.1	28	.80	20
DC10F	7.0	178	2.7	69	6.7	170	1.4	36	.80	20
DC15F	6.9	175	3.4	86	7.9	201	1.75	44	.80	20
DC20F	9.5	241	4.5	114	10.6	269	2.3	58	.80	20

Model Numbering System



Impeller Normal Temperature Chart

6 = HTC \checkmark 0 = Specify

Impeller Material	Operating Temperature	CIP Temperature			
UHMWPE	-20° F to +150° F	185° F			
~	(-29° C to +66° C)	(85° C)			
HTC	-20 $^{\circ}$ F to +400 $^{\circ}$ F	400° F			
<i>v</i>	(-29° C to +204° C)	(204° C)			

Key

*	Standard Configuration
✓	FDA Compliant
CIP	"Clean in Place," when cleaning fluid is sent through the flowmeter for a brief period of time
CF	Consult factory
†	Not available for size 01 and 02 meters
§	Standard for size 01 and 02 meters

Material Guide

Description					
316 Stainless Steel, 316L has reduced carbon					
Nitrile					
Ethylene Propylene					
Proprietary Sanitary Thermoplastic					
Polytetrafluoroethylene, by DuPont					
Ultra High Molecular Weight Polyethylene					
Fluorocarbon, by DuPont					

OEM Versions — On approved projects, the Flow Technology flowmeters can be modified to meet the specific needs of an OEM application.

Specifications are for reference only and are subject to change without notice.

Local Representative:





8930 S. Beck Avenue, Ste 107, Tempe, Arizona 85284 USA
Tel: (480) 240-3400 • Fax: (480) 240-3401 • Toll Free: 1-800-528-4225
E-mail: ftimarket@ftimeters.com • Web: www.ftimeters.com